SLR810 Hardware User Guide





All rights reserved. No parts of this work may be reproduced in any form or by any means - graphic, electronic, or mechanical, including photocopying, recording, taping, or information storage and retrieval systems - without the written permission of the publisher.

Products that are referred to in this document may be either trademarks and/or registered trademarks of the respective owners. The publisher and the author make no claim to these trademarks.

While every precaution has been taken in the preparation of this document, the publisher and the author assume no responsibility for errors or omissions, or for damages resulting from the use of information contained in this document or from the use of programs and source code that may accompany it. In no event shall the publisher and the author be liable for any loss of profit or any other commercial damage caused or alleged to have been caused directly or indirectly by this document.

Revisions

Revision	Date	Description
01	Jul 21,2020	Initial Release

Contents

Chapter 1: Introduction	3
Introduce	
SLR810 Reader standard package	
Chapter 2 : About SLR810	5
Specification	
LED Indication	6
Scan Key and Antenna	6
Chapter 3: How to use SLR810	7
Before Installing	
Start to use SLR810	7
Chapter 4 : Good to Read	8
Chapter 5 : Troubleshooting	9
Contact Us	
Regulations/Warranty	11

Chapter 1: Introduction

Introduce

The SLR810 include Antenna. It is all in one Ultra High Frequency RFID Reader compliant to ISO18000-6C EPC Gen 2 protocol with an operating range of 860 to 960 MHz. With UHF Tag which maximum read range can up to 0.3 meters. SLR810 include USB HID connect to PC or Controler. It is suitable for retail operations management - factory material production management and other applications.

Before using the SLR810 Reader. We recommend that you should already read this user guide.

SLR810 Reader standard package

No.	ПЕМ	QUANTITY
1	SLR810 Reader	1
2	FTP LINK for Disk No.5472	1
3	USB cable	1







Please download software or user guide from following link. Also can scan QR code http://ftp.gigatms.com.tw/disks/disk5472

Chapter 2 : About SLR810

Specification

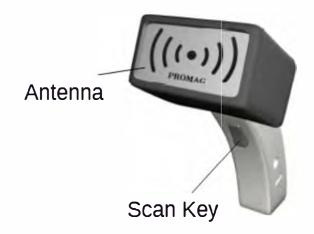
	SLR810 series					
	USA	EUROPE	TAIWAN			
	(902.75-927.25Mhz)	(865.7-867.5Mhz)	(920-928Mhz)			
Model	SLR810H-00	SLR810H-30	SLR810H-40			
Standard						
RFID spec	ISO 18000-6C, EPC Class1 Gen2					
Interface	Interface Wire – USB HID					
Power Require	Working : Max 500mA@5VDC					
Dimension	L: 70mm / W: 40mm / H: 175mm					
Physical Characterist	ics					
Weight	200g					
Environment parameter						
Temperature	Operating : -10°C ~ +60°C					
	Storage : -15°C ~ +65°C					
Humidity	Operating: +0% ~ +90% (no coagulation)					
	Storage : MAX 90% (no	no coagulation)				
Regulatory approvals						
Authentication	CE R&TTE	FCC ID	NCC			
	EN301489-1-3	Part 15B	LP0002			
	EN55032/EN55024	Part 15C				
	EN300328_868MHz					
	EN62368-1					
	EN62311					
	ESD Contact : 4kv , Air : 8kv					

LED Indication

	LED Orange	LED Green	Buzzer	Vibration
Power just turned on	Blink once		Ring once	Vibration once
Standby		•		
Read Success		Blink once	Ring once	Vibration once

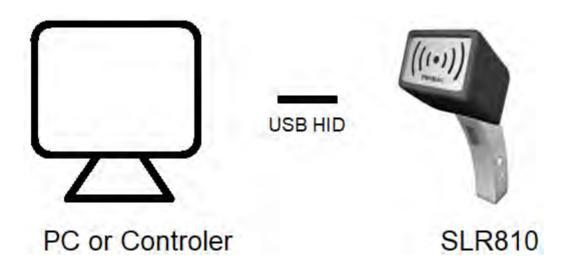


Scan Key and Antenna



Chapter 3: How to use SLR810

Before Installing



Before Install SLR810. Please make sure the following items are ready. A SLR810

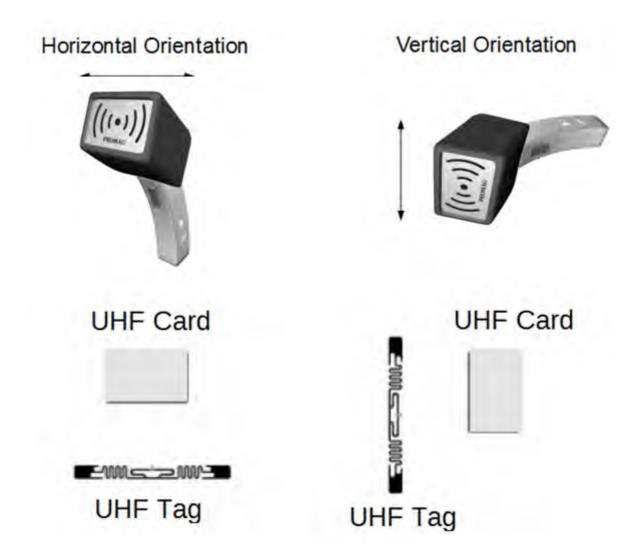
A PC or Controller. PC need already installed SLR810 software (DISK5472)

Start to use SLR810

- The SLR810 use USB HID to connect the PC or Controller.
- PC open SLR810 software to set up the SLR810.
- Please refer to SLR810 Software User Guide. There are instructions about how to read EPC
- SLR810 also support auto keyboard output which can use Notepad from Microsoft Windows

Chapter 4: Good to Read

The antenna of the SLR810 is horizontally polarized. UHF Tag is consistent with antenna direction which can get better reading distance.



Chapter 5: Troubleshooting

- 1. Cannot connect to SLR810 with SLR810 software?
- Please check that the SLR810 is actually connected to USB.
- Please check the power light (Green light) of SLR810 is lighting

Contact Us

Address:

PROMAG Europe Unit 25-26, Shrivenham Hundred Bus. Pk. Swindon, Wiltshire, SN6 8TZ, UK

Tel:

+44 (0)1793 786075

Websites:

www.promageurope.com

Email:

Sales inquiry email - sales@promageurope.com
After sales service - info@promageurope.com



Has been tested in accordance to essential protection requirements of the RED – DIRECTIVE 2014/53/EU, EU-LOW VOLTAGE DIRECTIVE 2014/35/EU on the approximation of the laws of the Member States relating to Radio Spectrum Matters and found the test results indeed meet the limitation of the relevant test standard(s) listed below:

EMC RF LVD MPE SAR EN301489-1-3 EN300328 868MHz EN62368-1 EN62311

EN55032/EN55024



Test standard: FCC rules Part 15 subpart B

Test Result: Radiated Emission. FCC Part 15.109/15.107 Class B Test passed.

Test standard: FCC rules Part 15 subpart C 15.247 (2017 - 10)

Test Result: No deviations from the technical specification(s) were ascertained in the

course of the tests performed.



NCC RF LP0002 Base on FCC

Warning

Federal Communication Commission (FCC) Interference Statement

This equipment has been tested and found to comply with the limits for a Class B digital device, pursuant to Part 15 of the FCC Rules. These limits are designed to provide reasonable protection against harmful interference in a residential installation. This equipment generates, uses and can radiate radio frequency energy and, if not installed and used in accordance with the instructions, may cause harmful interference to radio communications. However, there is no guarantee that interference will not occur in a particular installation. If this equipment does cause harmful interference to radio or television reception, which can be determined by turning the equipment off and on, the user is encouraged to try to correct the interference by one of the following measures:

- . Reorient or relocate the receiving antenna.
- . Increase the separation between the equipment and receiver.
- . Connect the equipment into an outlet on a circuit different from that to which the receiver is connected.
- . Consult the dealer or an experienced radio/TV technician for help.

FCC Caution

To assure continued compliance, any changes or modifications not expressly approved by the party responsible for compliance could void the user's authority to operate this equipment. (Example - use only shielded interface cables when connecting to computer orperipheral devices).

FCC Radiation Exposure Statement

This equipment complies with FCC RF radiation exposure limits set forth for an uncontrolled environment. This equipment should be installed and operated with a minimum distance of 0.5 centimeter between the radiator and your body.

This transmitter must not be co-located or operating in conjunction with any other antenna or transmitter.

The antennas used for this transmitter must be installed to provide a separation distance of at least 0.5 cm from all persons and must not be co-located or operating in conjunction with any other antenna or transmitter.

This device complies with Part 15 of the FCC Rules. Operation is subject to the following two conditions:

(1) This device may not cause harmful interference, and (2) This device must accept any interference received, including interference that may cause undesired operation.

LIMITED WARRANTY

Giga-Tms warrants that the products sold pursuant to this Agreement will perform in accordance with Giga-Tms's published specifications. This warranty shall be provided only for a period of **one year** from the date of the shipment of the product from Giga-Tms (the "Warranty Period"). This warranty shall apply only to the "Buyer" (the original purchaser, unless that entity resells the product as authorized by Giga-Tms, in which event this warranty shall apply only to the first re-purchaser).

During the Warranty Period, should this product fail to conform to Giga-Tms's specifications, Giga-Tms will, at its option, repair or replace this product at no additional charge except as set forth below. Repair parts and replacement products will be furnished on an exchange basis and will be either reconditioned or new. All replaced parts and products become the property of Giga-Tms. This limited warranty does not include service to repair damage to the product resulting from accident, disaster, unreasonable use, misuse, abuse, negligence, or modification of the product not authorized by Giga-Tms. Giga-Tms reserves the right to examine the alleged defective goods to determine whether the warranty is applicable.

Without limiting the generality of the foregoing, Giga-Tms specifically disclaims any liability or warranty for goods resold in other than Giga-Tms's original packages, and for goods modified, altered, or treated without authorization by Giga-Tms.

Service may be obtained by delivering the product during the warranty period to Giga-Tms (8F No. 31 Lane 169, Kang Ning Street, Hsi Chih Dist New Taipei City, Taiwan). If this product is delivered by mail or by an equivalent shipping carrier, the customer agrees to insure the product or assume the risk of loss or damage in transit, to prepay shipping charges to the warranty service location, and to use the original shipping container or equivalent. Giga-Tms will return the product, prepaid, via a three (3) day shipping service. A Return Material Authorization ("RMA") number must accompany all returns. Buyers may obtain an RMA number by contacting with sales@gigatms.com.tw

EACH BUYER UNDERSTANDS THAT THIS GIGA-TMS PRODUCT IS OFFERED AS IS. GIGA-TMS MAKES NO OTHER WARRANTY, EXPRESS OR IMPLIED, AND GIGA-TMS DISCLAIMS ANY WARRANTY OF ANY OTHER KIND, INCLUDING ANY WARRANTY OF MERCHANTABILITY OR FITNESS FOR A PARTICULAR PURPOSE.

IF THIS PRODUCT DOES NOT CONFORM TO GIGA-TMS'S SPECIFICATIONS,

THE SOLE REMEDY SHALL BE REPAIR OR REPLACEMENT AS PROVIDED ABOVE. GIGA-TMS'S LIABILITY, IF ANY, SHALL IN NO EVENT EXCEED THE TOTAL AMOUNT PAID TO GIGA-TMS UNDER THIS AGREEMENT. IN NO EVENT WILL GIGA-TMS BE LIABLE TO THE BUYER FOR ANY DAMAGES, INCLUDING ANY LOST PROFITS, LOST SAVINGS, OR OTHER INCIDENTAL OR CONSEQUENTIAL DAMAGES ARISING OUT OF THE USE OF, OR INABILITY TO USE, SUCH PRODUCT, EVEN IF GIGA-TMS HAS BEEN ADVISED OF THE POSSIBILITY OF SUCH DAMAGES, OR FOR ANY CLAIM BY ANY OTHER PARTY.

LIMITATION ON LIABILITY

EXCEPT AS PROVIDED IN THE SECTIONS RELATING TO GIGA-TMS'S LIMITED WARRANTY, GIGA-TMS'S LIABILITY UNDER THIS AGREEMENT IS LIMITED TO THE CONTRACT PRICE OF THIS PRODUCT.

GIGA-TMS MAKES NO OTHER WARRANTIES WITH RESPECT TO THE PRODUCT, EXPRESSED OR IMPLIED, EXCEPT AS MAY BE STATED IN THIS AGREEMENT, AND GIGA-TMS DISCLAIMS ANY IMPLIED WARRANTY, INCLUDING WITHOUT LIMITATION ANY IMPLIED WARRANTY OF MERCHANTABILITY OR FITNESS FOR A PARTICULAR PURPOSE.

GIGA-TMS SHALL NOT BE LIABLE FOR CONTINGENT, INCIDENTAL, OR CONSEQUENTIAL DAMAGES TO PERSONS OR PROPERTY. GIGA-TMS FURTHER LIMITS ITS LIABILITY OF ANY KIND WITH RESPECT TO THE PRODUCT, INCLUDING ANY NEGLIGENCE ON ITS PART, TO THE CONTRACT PRICE FOR THE GOODS.

GIGA-TMS'S SOLE LIABILITY AND BUYER'S EXCLUSIVE REMEDIES ARE STATED IN THIS SECTION AND IN THE SECTION RELATING TO GIGA-TMS'S LIMITED WARRANTY.